

A generative Al image enhancement software that denoises, deblurs, upscales images, restores faces, and adds realistic & natural details.

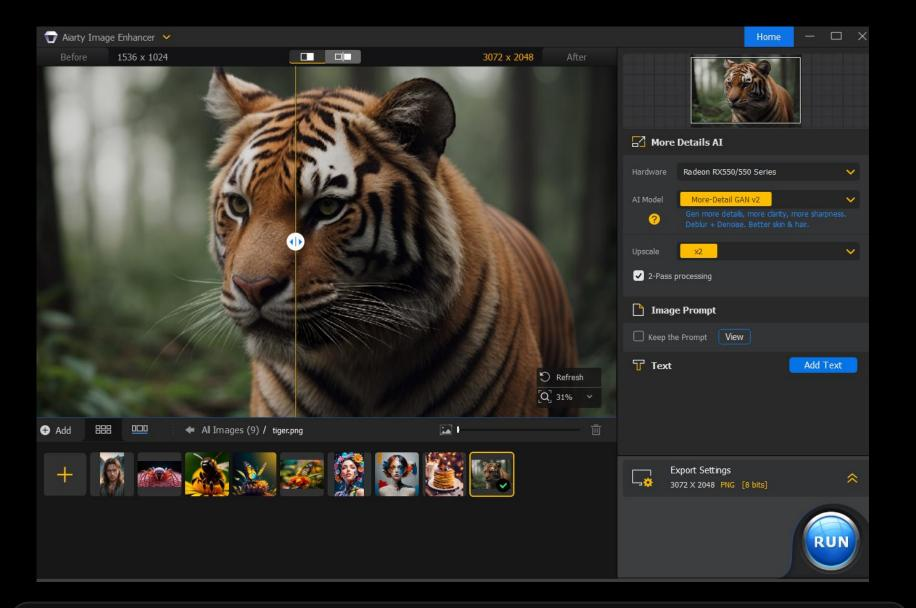


Table of contents

Introduction

Al image enhancer. Generate more image details

Key Features

Denoise + Deblur + Upscale + Restore + Generate Details

Al Models

5 Al models trained for different images

Aiarty VS Topaz

Overview, best for, speed, quality & More

Generative Image Enhancement

Denoise, deblur, upscale, sharpen, and restore images. Generate more details. Enhance images to the best quality for printing, web designing, and sharing.

Trained for Al Image & Photo

Improve or restore low-res Al art, low-quality JPEGs, and flawed photos; fix blurry, noisy, grainy, pixelated pictures. Up to 32K upscaling.

Our Merits


Faster, Batch & Efficient

Support batch processing, possibly enhancing 1000+ images simultaneously. Suitable for both business and personal use.

Optimized for GPU&CPU Acceleration

Friendly to consumer-level computers, supporting NVIDIA/AMD/Intel GPU/CPU. Faster than most competitors. No editing skills required.

Enhance different images



Al-generated Images

Optimized for low-res Algenerated Images. Specially for Stable Diffusion & Midjourney.

Low-quality Pictures

For severely compressed, blurry, noisy, grainy, pixelated pictures.

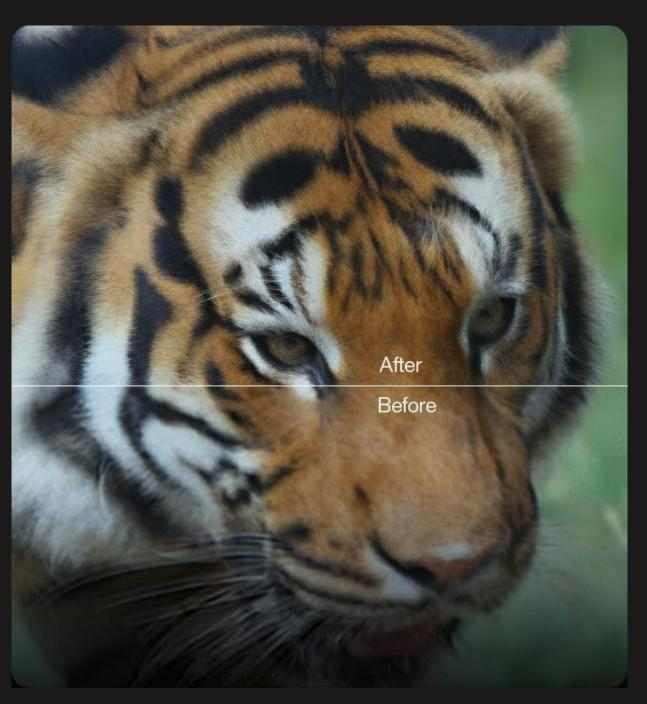
Photos

Restore your photos while keeping original. Fix the noise, and improve the overall clarity.









Denoise

Not only denoise, but also reconstruct.

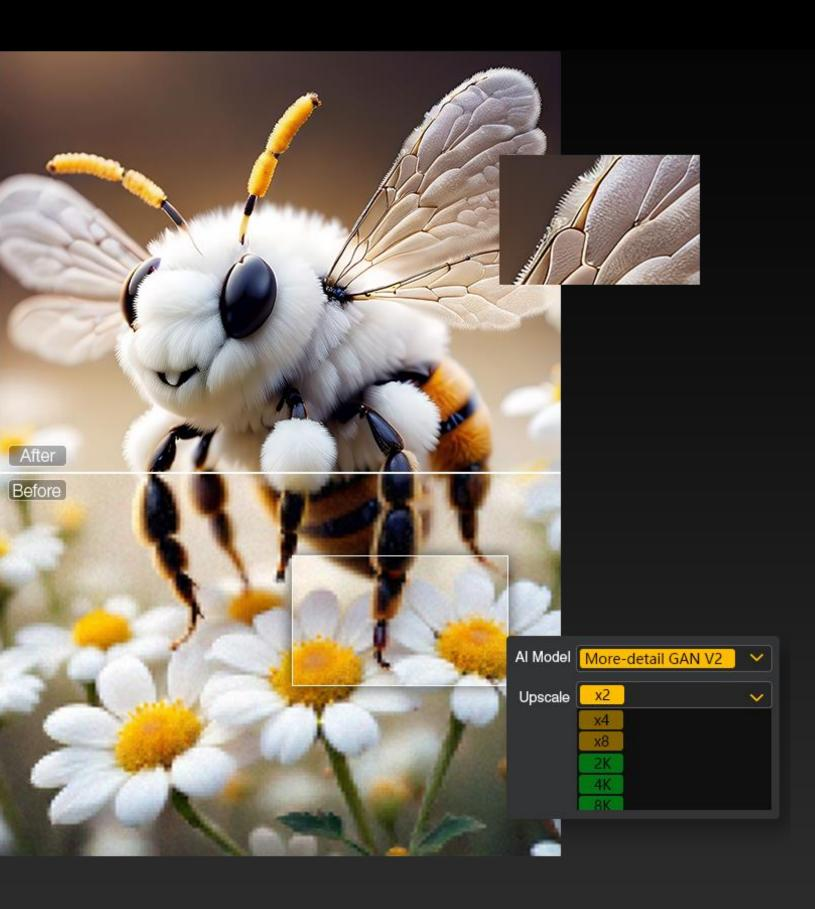
Remove image noise and deliver improved quality. Handle low-light /high-ISO noise while preserving intricate image details.



Deblur

Turn blurry pictures into high-fidelity perfection without artifacts. Fix motion blurs, lens blurs, and out-of-focus issues. Best for sharpening compressed and hazy web and Al-generated images.

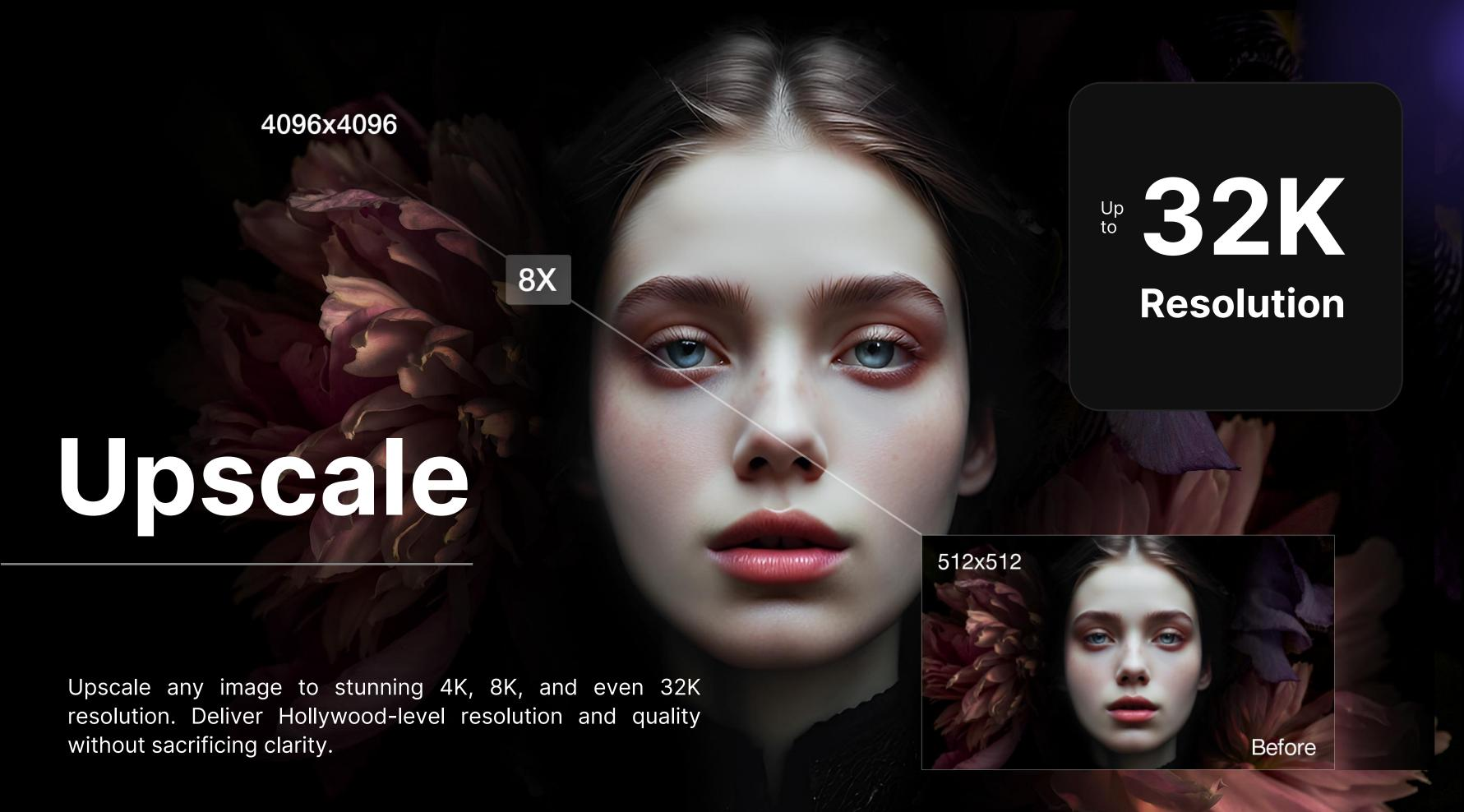
No grains. No pixelation. More details.




More Details

Whether for 1x enhancing or 2x/4x/8x upscaling, our Moredetail model will not only preserve all the elements, but also create necessary details of skin, hair, textures, and so on.

More realistic details For low-quality images Better skin/hair/textures
Razor-sharp clarity





Al Models

The latest three Al models can be used for different image recognition and scenarios:

More-detail GAN V3

The iterative model. Generate more details, more clarity, more sharpness. Deblur+Denoise. Better skin & hair. Better perceptual quality.

Smooth Diff V3

Improved support for Al-generated images (AIGC). More clarity, smoother & better quality.

Real-Photo V3

For photos, better fidelity, more clarity, restore original. Deblur+Denoise. For high-quality images.

Al Model Comparison

Select the model that best aligns with your desired outcome, whether accentuating details, achieving a smooth aesthetic, or maintaining the genuine essence of your photos.


| | More-detail GAN | Smooth Diff | Real-Photo |
|----------|---|--|---|
| Best for | Images with more detailed features such as skin, hair, pores, textures, and 3D elements. | Images that do not need more details, such as faces, smooth surfaces, animations, or line drawings. | Photos of landscapes, distant/close-up portraits, architecture, natural scenes, and so on. |
| Denoise | *** | *** | *** |
| Deblur | *** | *** | *** |
| Details | *** | *** | *** |

Aiarty

VS

Topaz





Best for any image type needing more details and texture including Al art, low-quality images and real photos.


- Up to 8x upscaling for prints, wallpaper, posters, etc.
- Quality: Generates lifelike details (better skin, hair, and natural texture without artifacts)
- Speed:
- Faster processing (Optimized for CPU/NVIDIA/Intel/AMD, processes 100 images in 16 minutes)
 - Efficient batch processing without performance degradation.
- Ease of use: 4-in-1 process: Deblur, Denoise, DeJPEG, Upscale in one-click

Best for photo-focused.

- Up to 6x upscaling
- Quality: Varies depending on models and user settings (potential issues like loss of detail, tiled artifacts, etc.)
- Speed:
- Slower processing, require high-end hardware (potential high RAM usage, slowdowns, crashes)
 - Can handle batch processing but with significant slowdown.
- Ease of use: Overwhelming with various models and settings.
 Confusing for beginners.

Aiarty or Topaz? Find Out More >

Compare Aiarty and Topaz Now >



A picture is worth a thousand words.

Speed Testing

Speed tests between Aiarty and Topaz can vary depending on the hardware you're running it, and the size and complexity of the images being processed. The result we just compared was the X2 upscaling feature in both apps.

Aiarty

Original: 1024 x 1024

X2 Upscale

5 Minutes Model download

2 Minutes

Batch processing 100 images

7.8GB - 9.2GB (total 32GB)

RAM

Topaz

Original: 1024 x 1024

X2 Upscale

40 Minutes

Model download

8 Minutes

Batch processing 100 images

6.6GB - 9.5GB (total 32GB)

RAM

Marketing Materials

For screenshots, icons, box mockups, branding elements, and before-and-after comparisons, etc.

View it here ->

Referral Giveaway

Get a FREE 3-month license for Aiarty Image Enhancer, plus a chance to win an instant photo printer, Amazon gift cards, and more!

Check giveaway info - >

Media Assets

Test Images

We're glad to provide original images for testing, it allows editors to thoroughly assess Aiarty's performance.

Get access now - >

Partner Program

Join in our partner program to earn money by promoting Aiarty on your website, YouTube channel, blog, newsletter etc.

Learn More ->



About Us

Aiarty, the new flagship brand of Digiarty Software, inherits its tenet - "Art up Your Digital Life" to enhance the digital lives of people worldwide. We are developing state-of-theart Al tools that upscale and bring realistic details to images.

18
Years
Experience

6.78
Million
Images for Al training



https://www.aiarty.com